GRANTMAKERS FOR EDUCATION PRESENTS

Walking the Talk:

How Foundations Can

Use New Data to

Better Fund Racial

Equity and Justice

April 4, 2:00 pm ET





APRIL 4, 2:00 PM ET

Walking the Talk: How Foundations Can Use New Data to Better Fund Racial Equity and Justice



Dr. John H. Jackson Schott Foundation for Public Education



Dr. Gisele C. Shorter Nellie Mae Education Foundation



Adaku Utah
Building Movement Project



Grantmakers

www.edfunders.org

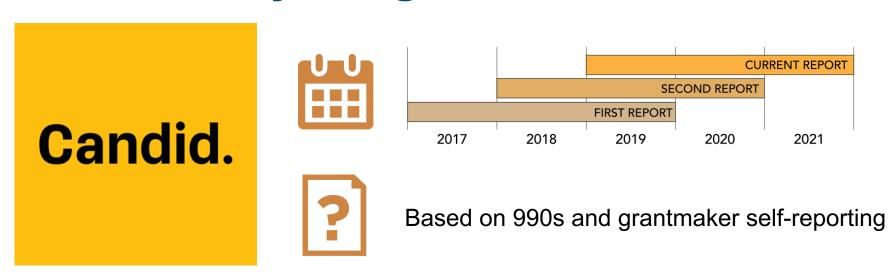
Justice Is The Foundation

Assessing Philanthropy's Commitment to Racial Equity & Justice in Education





How we analyzed grant data



- Racial Equity grants address the achievement gap. (e.g. racial bias trainings for teachers or mentorship programs for Black and brown students.)
- Racial Justice grants address the underlying opportunity gap.

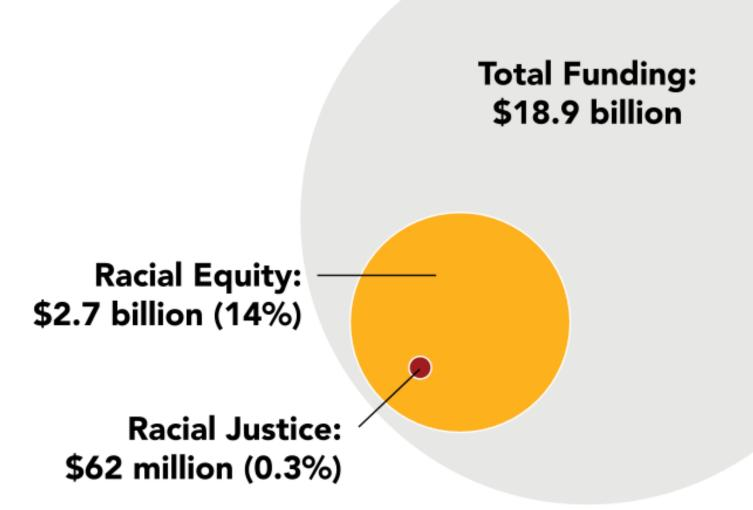


How we analyzed grant data

Examples of Racial Justice grantmaking: Disrupt systems that disadvantage Mobilize parents people of color of color **G** Generate structural changes to advance racial equity End systematic racism in public **4** Address schools obstacles to success for students of color Quotes taken from actual grant descriptions



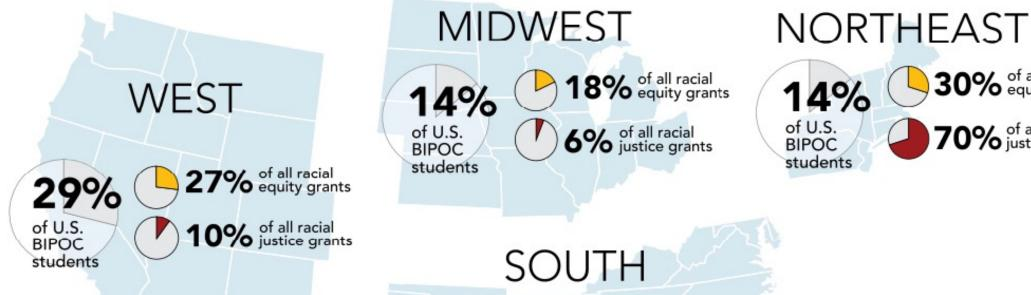
K-12 Education Philanthropy Grants, 2019-2021

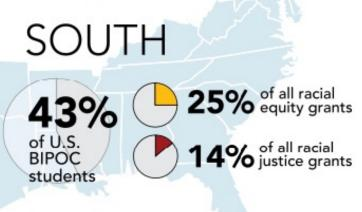


Racial equity work is drastically underfunded by K-12 philanthropy, especially now that U.S. public schools are *majority* students of color.

Investment in racial justice work—the efforts to solve the systemic inequities that racial equity work ameliorates—remains vanishingly small. Racial justice grantmaking is down, compared to \$105 million in 2018-2020.

Geographic Location of BIPOC Students, Racial Equity Grants, and Racial Justice Grants By Proportion of U.S. Totals, 2019-2021





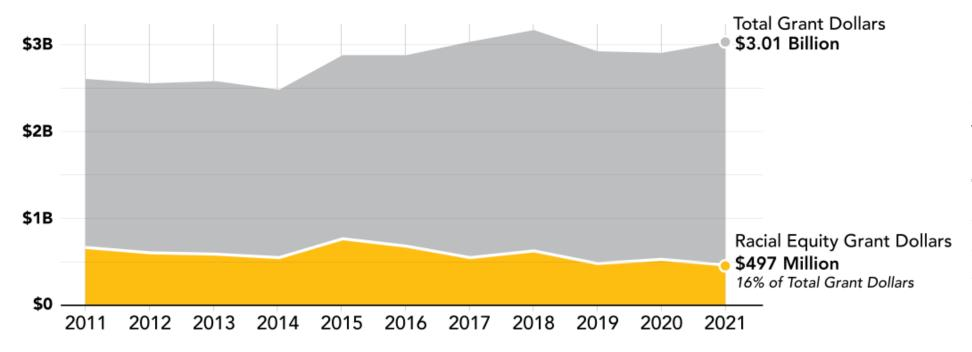


Not only is racial equity and racial justice work underinvested, the investments do not favor the South or West, where most students of color reside.

30% of all racial equity grants

70% of all racial justice grants

K-12 Education Grant Dollars Awarded: Total and Racial Equity by Year



Racial equity grant dollars remain stubbornly low despite ever clearer calls for greater investment.

This unresponsiveness suggests a serious structural barrier in the sector.

This chart uses data from Candid's "Foundation 1000" data set, which only covers grants of \$10,000+ awarded by 1,000 of the largest U.S. private and community foundations each year. It's a sample that lets us detect trends in the sector over time.



Action Steps



Action Steps

See all the action steps in the full report.

Transform Analysis

- Use and adapt existing tools like the Philanthropic Initiative for Racial Equity's "Grantmaking with a Racial Justice Lens" guide.
- Educate yourself on justice movements in your focus area. Learn who the grassroots leaders are and what they are focused on changing.

Transform Organizational Practices

- Hire staff who have experience working with and in grassroots communities. Empower them to advise your organization and internal stakeholders on grassroots funding strategies.
- Bring together an advisory committee that includes community groups, grassroots leaders and other philanthropic thought leaders to help evaluate and provide strategic advice.

Transform Grantmaking Strategy

- Commit to longer-term grant cycles to better accommodate the true pace of systemic change.
- Work closely with intermediaries to connect with and learn about grassroots organizations working on the front lines of education justice.
- Make historic, game-changing investments in grassroots organizations in the form of endowments.





Video available in ~1 week

BIT.LY/YOUTUBE_EDFUNDERS



Sign up for updates

BIT.LY/EDFUNDERSUPDATES



